CP&D Monthly Highlights – May 2023



TOTALS SUMMARY

PRE-APPLICATION MEETING REQUESTS

LAND DEVELOPMENT APPLICATIONS¹

APPLICATION CENTRE INQUIRIES

0

19

1,915

BUILDING PERMITS ISSUED

169

BUILDING INSPECTIONS COMPLETED

1,128



FINANCIAL SUMMARY

CONSTRUCTION VALUE OF BUILDING PERMITS

49,529,808

FEES COLLECTED - LAND DEVELOPMENT

28,665

FEES COLLECTED - PERMITS, ETC.

404,108



SINGLE DETACHED RESIDENTIAL

BUILDING PERMITS ISSUED²

56

AUTHORIZED SECONDARY SUITES

0

LOTS CREATED BY SUBDIVISION (NET)

43



MULTI-UNIT RESIDENTIAL

BUILDING PERMITS ISSUED

17

NEW UNITS

ESTIMATED TOTAL NEW FLOOR AREA (FT2)

133,777



COMMERCIAL, INDUSTRIAL AND INSTITUTIONAL

BUILDING PERMITS ISSUED

12

ESTIMATED TOTAL NEW FLOOR AREA (FT2)

6,150



OTHER (SIGN PERMITS, PLUMBING PERMITS, DEMOLITION PERMITS, ETC.)

PERMITS ISSUED

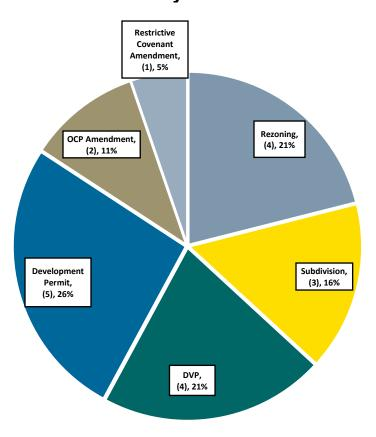
84

¹ Includes Regional Growth Strategy and Official Community Plan Amendments, Rezoning, Development Variance Permit, Development Permit, Temporary Use Permit, ALC Applications, Heritage, Subdivision, Board of Variance, etc.

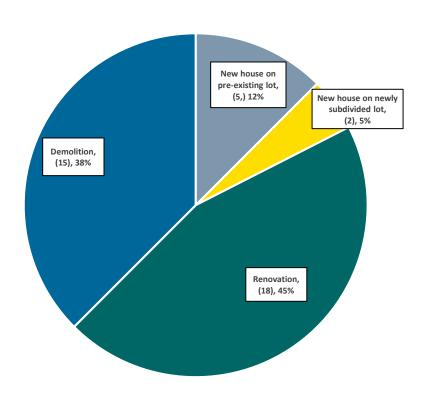
² Building Permits issued includes new dwellings, renovations, additions and accessory structures for single detached lots and farmhouses



Land Development Applications May 2023

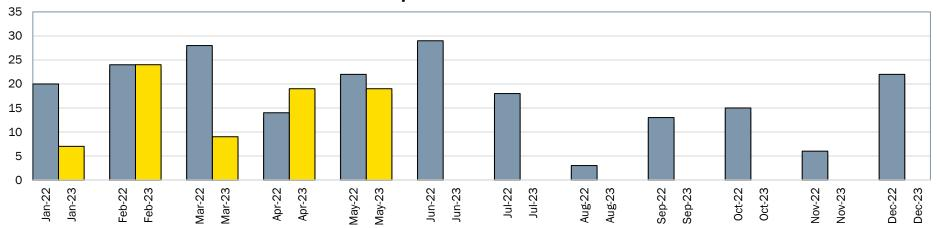


Building Permit Applications Received Single Detached Residential May 2023

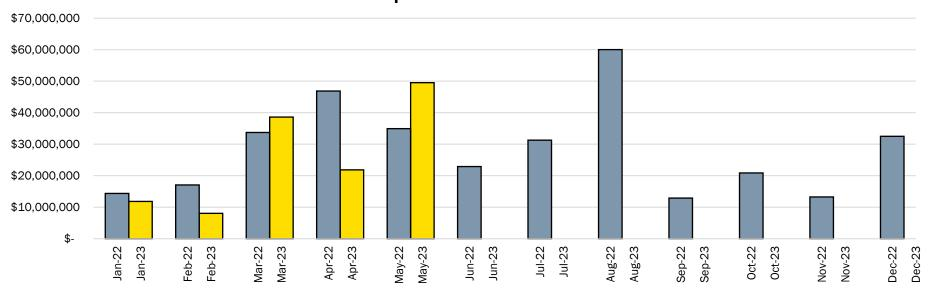




Land Development Applications Received Comparison 2022 to 2023

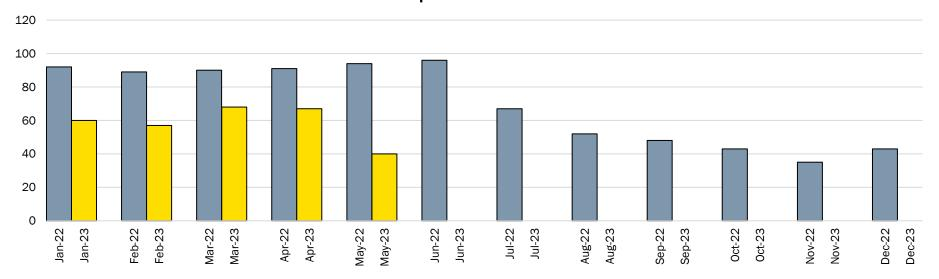


Total Construction Value of Building Permits Issued Comparison 2022 to 2023

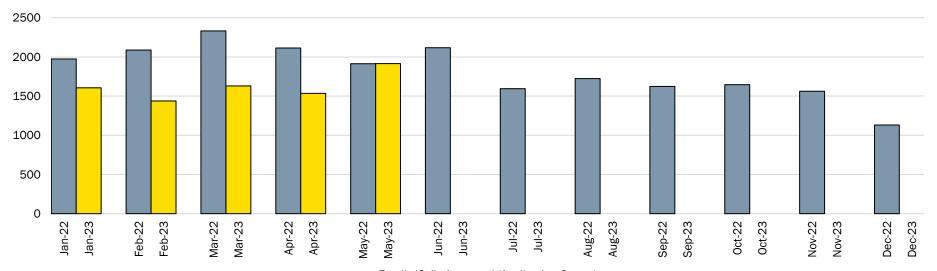




Single Detached Building Permit Applications Received Comparison 2022 to 2023



Application Centre Inquiries Comparison 2022 to 2023



Emails/Calls Answered (Application Centre)